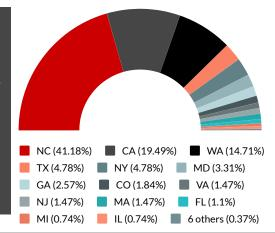
# Computer Science2022-2023MR/MS Post Graduate Survey



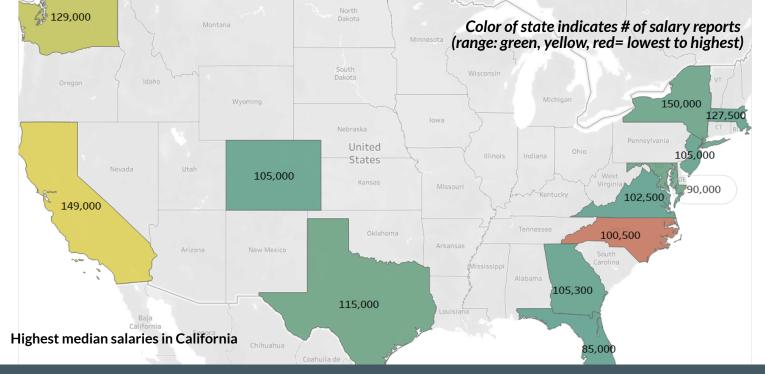
Data reported by students at, or within 3 months of graduation
Post graduate plans knowledge rate = 89 %

Median salary for Master's graduates Highest number of jobs in North Carolina, California, & Washington



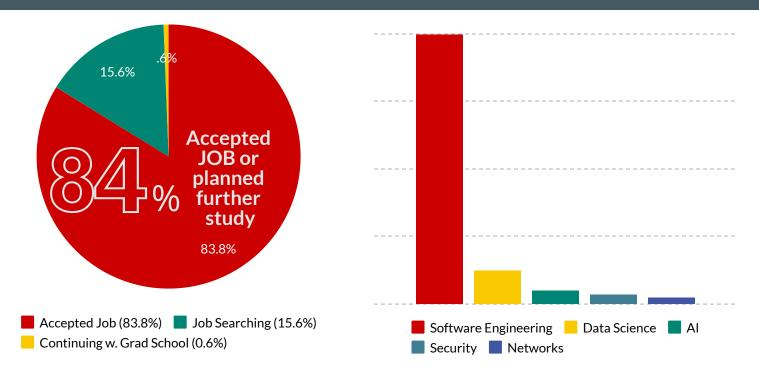
# **Median Salaries by State**

#### Range of salaries from high 60's - 200's




### Post grad plans at graduation





#### **Employers of 22-23 graduates**

# 22-23 Top Employers



**Graduates that completed an internship** - 83%

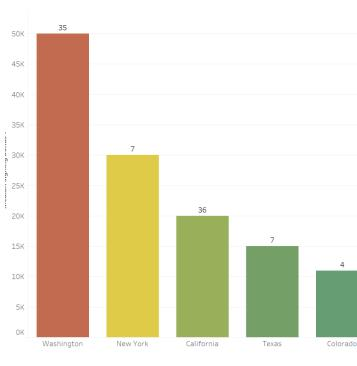
Graduates accepting full-time job with same employer as internship - 58%

#### Number of job offers received by graduates

74% - 1 offer | 26% - multiple offers

Differences in median salaries between semesters
December 2022 May 2023
\$129,500 \$100,000

## Sign on bonus reports



22-23 Employer List



go.ncsu.edu/csc-employers

138 companies hired CSC master's students in 22-23 44% increase from 21-22



# Impact to median salaries from December 22 to May 23

Observed once big tech began layoffs and hiring freezes in January 2023.



5

42

North Carolina

Massachusetts

of respondents who reported a salary, also **reported a signing bonus.** 



Median sign on bonus

**Computer Science**